

#### **OUTLINE**

**SECTION 1: BACKGROUND** 

**SECTION 2: WHAT DID WE DO?** 

**SECTION 3: RESULTS** 

**SECTION 4: EXISTING CHALLENGES** 



#### **SECTION 1.0: BACKGROUND**

Permit me to take us on a brief journey to where we were on Tuesday, 8 December 2015 at our inaugural media briefing to then set the Agenda for delivering change. I reported inter alia.

"The records that have been made available from previous budgets show that the last time Nigeria budgeted over N200 Billion in a year's budget for roads was in 2002. It seems that as our income from oil prices increased over the last decade, our spending on roads decreased.

As far as status reports go, the Federal Government budgeted N18.132Billion in 2015 and the Ministry of Works got N13Billion for all roads and highways in 2015, although it has contracts for 206 roads, covering over 6,000km with contract price of over N2 Trillion. Our ability to achieve connectivity of roads depends on capital spending in 2016 to pay contractors and get them back to work."

As at March 2015 the sample of jobs losses from only four out of thousands of construction companies was as follows:



By the end of September when budgets had been fully exhausted these numbers worsened.

I could not forget **Company 5**: whose CEO I met on Tuesday the 1st December 2015; they had laid off 4,000 workers because Government was owing N3 Billion

We also confronted a recession that had been foretold.







**Highest Average Closing price** 

Between

2015 - 2021 Is 2018

**Average Closing Price in** 

2015

Highest Average Closing price

Between

2009-2014

	A							
Year	Average Closing Price	Year Open	Year High	Year Low	Year Close	Annual % Change		
2021	\$59.71	\$47.62	\$66.09	\$47.62	\$65.37	34.73%		
2020	\$39.68	\$61.17	\$63.27	\$11.26	\$48.52	-20.64%		
2019	\$56.99	\$46.31	\$66.24	\$46.31	\$61.14	35.42%		
2018	\$65.23	\$60.37	\$77.41	\$44.48	\$45.15	-25.32%		
2017	\$50.80	\$52.36	\$60.46	\$42.48	\$60.46	12.48%		
2016	\$43.29	\$36.81	\$54.01	\$26.19	\$53.75	44.76%		
2015	\$48.66	\$52.72	\$61.36	\$34.55	\$37.13	-30.53%		
2014	\$93.17	\$95.14	\$107.95	\$53.45	\$53.45	-45.55%		
2013	\$97.98	\$93.14	\$110.62	\$86.65	\$98.17	6.90%		
2012	\$94.05	\$102.96	\$109.39	\$77.72	\$91.83	-7.08%		
2011	\$94.88	\$91.59	\$113.39	\$75.40	\$98.83	8.15%		
2010	\$79.48	\$81.52	\$91.48	\$64.78	\$91.38	15.10%		
2009	\$61.95	\$46.17	\$81.03	\$34.03	\$79.39	78.00%		

WTI Crude Oil Prices – 10years

**Daily Chart – Macro Trends** 



Current

**Administration** 

**Previous** 

**Administration** 



# WHAT DID WE DO? ROAD AND BRIDGES



#### **SECTION 2.0: WHAT DID WE DO?**

Result was achieved through enhanced Resources:

- I. FMWH Budgetary Expansion
- II. Alternative Sources of funding which include:
- a) Presidential Infrastructure Development Fund
- b) SUKUK fund
- c) Road Infrastructure Tax Credit Scheme (RITCS)
- d) Multi-lateral loans/grants
- e) Collaboration with other Government Agencies e.g The North East-Development Commission

	SUMMARY OF BUDGET AND RELEASES FROM 2015 - 2021									
S/N	YEAR	BUDGET (N)	TOTAL RELEASED 1ST - 4TH QUARTER (N)	OUTSTANDING BALANCE FROM BUDGET(N)	% OF BUDGET RELEASES					
1	2015	18,132,000,000.00	18,132,000,000.00	0	100.00%					
2	2016	260,082,997,390.84	198,300,000,000.00	61,782,997,390.84	76.20%					
3	2017	274,252,699,006.00	177,000,000,000.00	97,252,699,006.00	64.50%					
4	2018	356,773,613,875.00	100,759,729,365.59	256,013,884,509.41	28.20%					
5	2019	223,255,487,297.29	145,012,875,961.28	78,242,611,336.01	64.95%					
6	2020	227,963,943,467.67	227,963,943,467.67	NILL	100%					
7	2021	241,864,245,450.44	115,803,512,137.58	126,060,733,312.86	47%					
TOTAL BUDGET FROM 20		1,584,192,986,487.24	964,840,060,932.12	619,352,925,555.12	63.48%					

YEAR	BUDGET (N)	AVERAGE OIL CLOSING PRICE
2015	18,132,000,000.00	\$48.66
2016	260,082,997,390.84 \$43.29	
Difference	241,950,997,390.84	\$5.37
	Percentage Increase in Budget=1,334%	Percentage Decrease in Oil Price=11.04%







#### 1. SOVEREIGN SUKUK ISSUANCE

#### PROJECTS ACHIEVED BASED ON AMOUNT ISSUED AND UTILIZED



2017

2018

2020

YEAR	2017	2018	2020	TOTAL	
AMOUNT ISSUED (N)	100,000,000,000.00	100,000,000,000.00	162,557,000,000.00	362,557,000,000.00	
AMOUNT UTILIZED (N)	100,000,000.000.00	100,000,000.000.00	162,557,000,000.00	362,557,000,000.00	

#### 2. PRESIDENTIAL INFRASTRUCTURE DEVELOPMENT FUND (PIDF))

Rehabilitation, Construction & **Expansion of Lagos-Shagamu-Ibadan Dual Carriageway** Section I: (Lagos-Shagamu) in Lagos State C/No.6204

01

02

PROJECT SCOPE (Km) - 43.60 (dual)

37.48km (dual) LENGTH COMPLETED

64.20km (dual) LENGTH

COMPLETED

Rehabilitation, Construction & Expansion of Lagos-Shagamu-Ibadan Dual Carriageway Section

II: (Shagamu-Ibadan) in Ovo State C/No.6205

PROJECT SCOPE (Km) - 84.00 (dual)

**INFRASTRUCTUR E DEVELOPMENT** 

151.05km

(dual)

LENGTH

COMPLETED

03

2.0236km (dual)

**LENGTH** COMPLETED

6475

04

PROJECT SCOPE (Km) – 11.79 (dual)

including Associated Infrastructure

Construction of Main works

for the 2<sup>nd</sup> Niger Bridge linking

Anambra and Delta States, C/No.

Rehabilitation of Abuja-Kaduna-Zaria-Kano **Dual Carriageway, Sections I, II & III:, Contract** No. 6350 in FCT/Kaduna/Kano States

PROJECT SCOPE (Km) - 375.40 (dual)

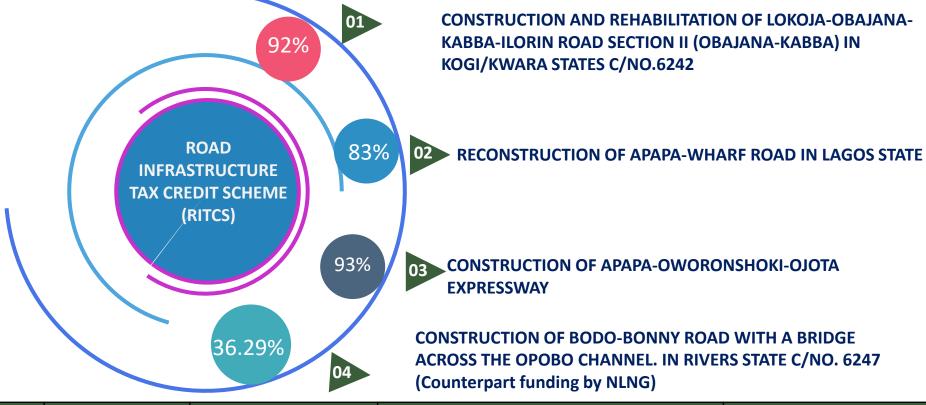
PAID S/N PROJECT COST (N) AMOUNT CERTIFED AMOUNT TO **PROJECT** SCOPE **LENGTH COMPLETED (Km)** TO DATE (N) DATE (N) (Km) COMPLETION 83.689.337.929.04 71,115,401,990.19 43.60 (dual) 37.48 (dual) 134,861,795,702.80 58.08% (Section I- Lagos-Shagamu) 176,503,909,310.19 128,618,668,971.11 120,010,803,150.09 84.00 (dual) Ibadan Bound: 68.75km 72.88% (Section II- Shagamu-Lagos Bound: 59.01km Ibadan) 3 296.036.382.520.90 111,119,349,003.86 375.40 (dual) Section I: Abuja –Kaduna 26.60km (out of 165km) 32.01% 797,230,000,000.00 Section II: Kaduna –Zaria 48.50km (out of 73.40km) Section I: Abuja-Kaduna Section III: Zaria - Kano 75.95km (out of 137km) Section II: Kaduna-Zaria Section III: Zaria – Kano 206,151,693,014.87 172,137,669,019.88 116,720,624,357.02 11.79 2.0236 89.19% 2<sup>nd</sup> Niger Bridge (dual) (Dual) 418,966,178,501.16 680.482.058.440.93 1,314,747,398,027.86

**PRESIDENTIAL** 

**FUND (PIDF)** 

#### 3.1 ROAD INFRASTRUCTURE TAX CREDIT SCHEME (RITCS)

The following are Completed/On-going Projects under the RITCS



S/NO.	CONTRACT SUM ( <del>N</del> )	PROJECT LENGTH (Km)	LENGTH COMPLETED (Km)	AMOUNT CERTIFIED TO DATE (N)
1	5,240,000,000.00	42.90	42.90Km of main carriageway has been completed	4,371,389,596.39
2	4,198,723,614.62	1.8 X 2	3.6	4,198,723,614.62
3	72,994,414,381.06	34.50 X2	23.32 x 2	19,090,317,338.40
4	199,923,632,963.87	39	5	98,526,720,943.24
	282,356,770,959.55	181.10		126,187,151,492.65

#### 3.2 NNPC FUNDED ROAD INFRASTRUCTURE TAX CREDIT SCHEME (RITCS)

	FINANCIAL STATU	IS OF PROJECTS	UNDER THE C	CRITICAL ROAD INFRAS	TRUCTURE PROGRA	MME AS AT 14TH [	DECEMBER, 2	2021	
				FINANCIALS (N)/PH	YSICAL PROGRESS				NUMBER
S/NO.	PROJECT TITLE	NAME OF CONTRACTOR	PROJECT LENGTH(KM)	CONTRACT SUM	AMOUNT TO COMPLETE PROJECT TROUGH NNPC TAX CREDIT	AMOUNT CERTIFIED TO DATE	% PHYSICAL PROGRESS	AMOUNT PAID TO DATE	OF LOCAL STAFF TO BE ENGAGED
	NORTH CENTRAL								
1	DUALIZATION OF ILORIN-JEBBA- MOKWA/BOKANI JUNCTION ROAD SECTION I: ILORIN-JEBBA IN KWARA STATE C/NO.6468	CGC Nigeria Limited	110.80	80,339,676,749.19	76,514,676,749	15,251,275,937.75	5.84%	15,251,275,937.75	664
2	DUALIZATION OF ILORIN-JEBBA- MOKWA/BOKANI JUNCTION ROAD SECTION II: JEBBA-MOKWA-BOKANI JUNCTION IN KWARA AND NIGER STATES C/NO.6469	CGC Nigeria Limited	46.00	50,495,622,311.22	48,087,897,311	9,368,338,902.30	2.47%	8,640,276,814.20	682
3	DUALISATION OF SULEJA-MINNA ROAD IN NIGER STATE C/NO.6077	Salini Nigeria Limited	40.00	9,951,051,335.18	2,000,020,897	7,951,030,437.94	84.83%	7,951,030,437.94	400
4	DUALISATION OF SULEJA-MINNA ROAD PHASE II C/NO.6267 (KM 40+000 - KM 101+000) IN NIGER STATE C/NO.6267	Salini Nigeria Limited	61.00	36,233,548,587.31	25,763,640,954	11,689,804,623.63	23.43%	11,689,804,623.63	500
5	RECONSTRUCTION OF BIDA- LAMBATA ROAD IN NIGER STATE C/NO.6372	CGC Nigeria Limited	125.00	33,305,001,956.57	22,933,023,856	14,763,779,099.69	26.71%	12,649,474,804.17	497
6	CONSTRUCTION OF AGAIE-KATCHA- BARRO ROAD IN NIGERA STATE C/NO.6254	GR Building & Construction Nig. Ltd.	52.30	17,563,264,407.19	17,500,000,000	6,266,109,576.83	29.36%	6,266,109,576.83	402
7	EMERGENCY REPAIRS OF FAILED SECTIONS OF MOKWA-MAKERA- TEGINA- KADUNA STATE BORDER IN NIGER STATE	CGC Nigeria Limited	164.00	11,592,274,278.70	11,592,274,279				466
8	MINNA-ZUNGERU-TEGINA ROAD		90.00	10,500,000,000.00	10,500,000,000				
9	BIDDA-MINNA ROAD		102.00	29,981,005,000.00	29,981,005,000				
	TOTAL NORTH CENTRAL		791.10		244,872,539,046.53	65,290,338,578.14		62,447,972,194.52	3,611
				14					

#### 3.2 NNPC FUNDED ROAD INFRASTRUCTURE TAX CREDIT SCHEME (RITCS)

	FINANCIAL STATUS OF PROJECTS UNDER THE CRITICAL ROAD INFRASTRUCTURE PROGRAMME AS AT 14TH DECEMBER, 2021									
s/no.	PROJECT TITLE	NAME OF CONTRACTO R	PROJECT LENGTH (KM)	CONTRACT SUM	FINANCIALS  AMOUNT TO  COMPLETE  PROJECT TROUGH  NNPC TAX CREDIT	(N)/PHYSICAL PROGI AMOUNT CERTIFIED TO DATE		AMOUNT PAID TO DATE	NUMBER OF LOCAL STAFF TO BE ENGAGED	
NORTH EAST										
1	REHABILITATION OF CHAM-NUMAN SECTION OF GOMBE-YOLA ROAD IN ADAMAWA STATE C/NO.6300	CGC Nigeria Limited	46.35	16,861,021,814.29	12,867,240,529	6,101,738,569.36	24.07%	6,101,738,569.36	532	
2	BALI-SERTI ROAD IN TARABA STATE		110.00	20,000,000,000.00	20,000,000,000					
3	•	Fik Global Resources Limited	117.00	27,233,494,538.25	23,259,501,164	6,932,698,123.83	7.38%	5,632,742,030.32	234	
	TOTAL NORTH EAST			64,094,516,352.54	56,126,741,692.11	13,034,436,693.19		11,734,480,599.68	766	
	NORTH WEST									
1	REHABILITATION OF OUTSTANDING SECTIONS OF GADA - ZAIMA - ZURU - GAMJI ROAD PHASE II IN KEBBI STATE C/NO.6443A	Kau International Nigeria Limited	62.00	10,589,054,519.12	10,142,554,519	0.00	0.83%	0.00	134	
2	REHABILITATION OF ZARIA-FUNTUA- GUSAU-SOKOTO-BIRNIN KEBBI C/NO. 6029A	Mothercat Limited	221.50	7,477,450,226.61	12,914,783,907	6,137,547,368.68	56.85%	4,969,307,824.89	359	
	TOTAL NORTH WEST		283.50	18,066,504,745.73	23,057,338,426.61	6,137,547,368.68		4,969,307,824.89	493	
	SOUTH EAST									
1	DUALIZATION OF ABA-IKOT EKPENE ROAD IN ABIA/AKWA IBOM STATES CONTRACT NO.6569	( (-(-( (-)(n))	73.00	30,649,735,111.38	30,399,735,111	5,117,034,007.09	2.03%	1,296,301,820.38	250	
2	REHABILITATION OF UMUAHIA (IKWUANO)-IKOT EKPENE ROAD: UMUAHIA-UMUDIKE IN ABIA STATE C/NO.6562	Hartland Nigeria Limited	49.00	13,296,283,968.66	12,882,159,969	2,582,771,818.89	4.88%	968,659,598.59	366	
	TOTAL SOUTH EAST		122.00	43,946,019,080.04	43,281,895,080.04	7,699,805,825.98		2,264,961,418.97	616	

#### 3.2 NNPC FUNDED ROAD INFRASTRUCTURE TAX CREDIT SCHEME (RITCS)

	FINANCIAL STA	TUS OF PROJEC	TS UNDER	THE CRITICAL ROAD II	NFRASTRUCTURE PROGE	RAMME AS AT 14TH I	DECEMBER, 2	2021	
					FINANCIALS (1	N)/PHYSICAL PROGRE	<u>SS</u>		NUMBER
s/no.	PROJECT TITLE	NAME OF CONTRACTOR	PROJECT LENGTH (KM)	CONTRACT SUM	AMOUNT TO COMPLETE PROJECT TROUGH NNPC TAX CREDIT	AMOUNT CERTIFIED TO DATE	% PHYSICAL PROGRESS	AMOUNT PAID TO DATE	OF LOCAL STAFF TO BE ENGAGED
	SOUTH SOUTH								
1	REHABILITATION OF ODUKPANI- ITU-IKOT EKPENE ROAD IN CROSS RIVER STATE SECTION I: ODUKPANI- ITU BRIDGE HEAD IN CROSS RIVER STATE C/NO.6321	Julius Berger Nigeria Plc	21.90	54,172,541,180.03	42,297,566,743	17,564,526,178.39	1.82%	14,591,918,006.62	400
2	OUTSTANDING PORTION OF DUALISATION OF ODUKPANI - ITU (SPUR IDIDEP ITAM) ITU - IKOT EKPENE: LOT 2. ITU - IKOT EKPENEC/NO.6669	CCECC Nigeria Limited	32.00	50,527,447,708.82	50,080,947,709	7,579,117,156.32	0.00%	446,500,000.00	960
3	DUALIZATION OF OF OKU-IBOKU POWER PLANT SECTION OF THE ODUKPANI-ITU-IKOT EKPENE ROAD IN CROSS RIVER AND AKWA IBOM STATES C/NO.7006	Sermatech Nigeria Limited	28.00	79,649,223,451.16	79,649,223,451	11,947,383,517.60	0.00%	11,947,383,517.60	604
	TOTAL SOUTH SOUTH		81.90	184,349,212,340.01	172,027,737,903.32	37,091,026,852.31		26,985,801,524.22	1,964
	SOUTH WEST								
1	REHABILITATION AND EXPANSION OF LAGOS-BADAGRY EXPRESSWAY (AGBARA JUNCTION- NIGERIA/BENIN BORDER) IN LAGOS STATE, CONTRACT NO.6513	CGC Nigeria Limited	62.00	63,023,570,018.39	15,000,000,000	21,612,141,670.11	18.36%	20,043,236,709.07	445
2	DUALISATION OF IBADAN-ILORIN SECTION II IN OYO STATE CONTRACT NO.1793A	RCC Nigeria Limited	52.00	105,041,454,654.96	66,870,912,646	54,717,341,990.81	50.45%	54,717,341,990.81	529
	TOTAL SOUTH WEST		114.00	168,065,024,673.35	81,870,912,645.98	76,329,483,660.92		74,760,578,699.88	974
	GRAND TOTAL		1,804.60	758,482,721,817.03	621,237,164,794.59	205,582,638,979.22		183,163,102,262.16	8,424

#### 4. ROADS FUNDED UNDER MULTI-LATERAL LOANS/GRANTS

100.00% PHYSICAL PROGRESS

100.00% PHYSICAL PROGRESS

02

80.00%
PHYSICAL
PROGRESS

AWAITING LOAN NEGOTIATION

100%
PHYSICAL
PROGRESS

STATE- NG REHABILITATION OF MOKWA - BIDA ROAD (121KM) STATE- OD/OS
REHABILITATION OF AKUREILESHA ROAD (66.345KM)

STATE- FCT/NS/ BN

EXPANSION OF 5.4KM
SECTION OF ABUJA-KEFFFI
DUAL CARRIAGEWAY AND
DUALIZATION OF KEFFIAKWANGA-LAFIA-MAKURDI
ROAD IN NASARAWA AND
BENUE STATES

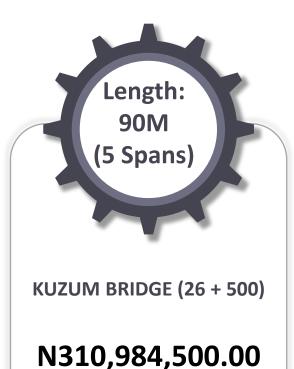
STATE- NS/PL/BA/GM

DUALIZATION OF AKWANGA-JOS-BAUCHI-GOMBE ROAD IN NASARAWA, PLATEAU , BAUCHI AND GOMBE STATES STATE- CR
COUNTERPART FUNDING FOR
CONSTRUCTION OF JOINT
BORDER BRIDGE AT
MFUM/EKOK UNDER THE
NIGERIA/CAMEROUN
INTERNATIONAL HIGHWAY
AND TRANSPORT FACILITATION
PROGRAMME

S/NO	CONTRACT SUM	PROJECT LENGTH (Km)	WORK DONE (Km)
1	₩13,100,000,000.00	121	121
2	₩8,220,000,000.00	66.345	66.345
3	1 1515/17/1/1/1/17/10	5.4km Abuja-Keffi Expressway and 221.8km Keffi-Akwanga-Lafia- Makurdi road	Section 1: Asphalt work yet to commence – 5.4km Section 2: Binder course covered – 46km Section 3: Binder course – 53 km Section 4: Binder course – 89km Total for the road covered – 188km
4	N348,594,544,181.85		
5	(equivalent to USD455.08million as	407m long bridge, 300m long Approach Road on the Nigeria side, 900m long Approach Road on the Cameroun side, and construction of a Pedestrian Bridge on the Nigeria Approach Road.	

## 5. COLLABORATION WITH OTHER GOVERNMENT AGENCIES – NORTH-EAST DEVELOPMENT COMMISSION (NEDC)

CONSTRUCTION OF 3-BRIDGES ALONG MARARABA – MUBI – MICHIKA – MADAGALI ROAD IN ADAMAWA STATE







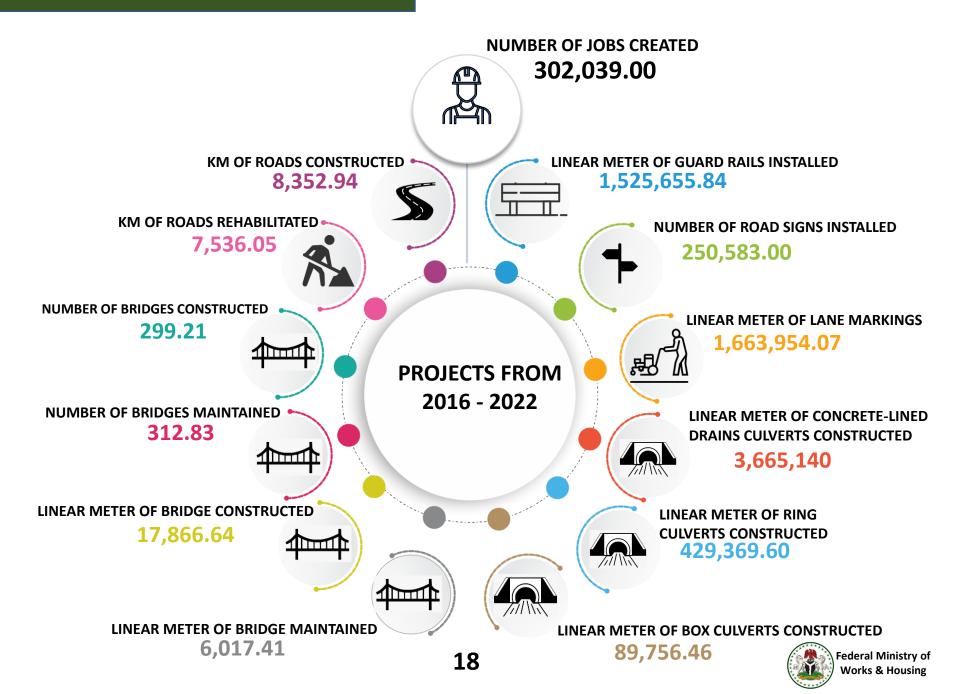
TOTAL- N1,409,843,950.00

### **RESULTS**

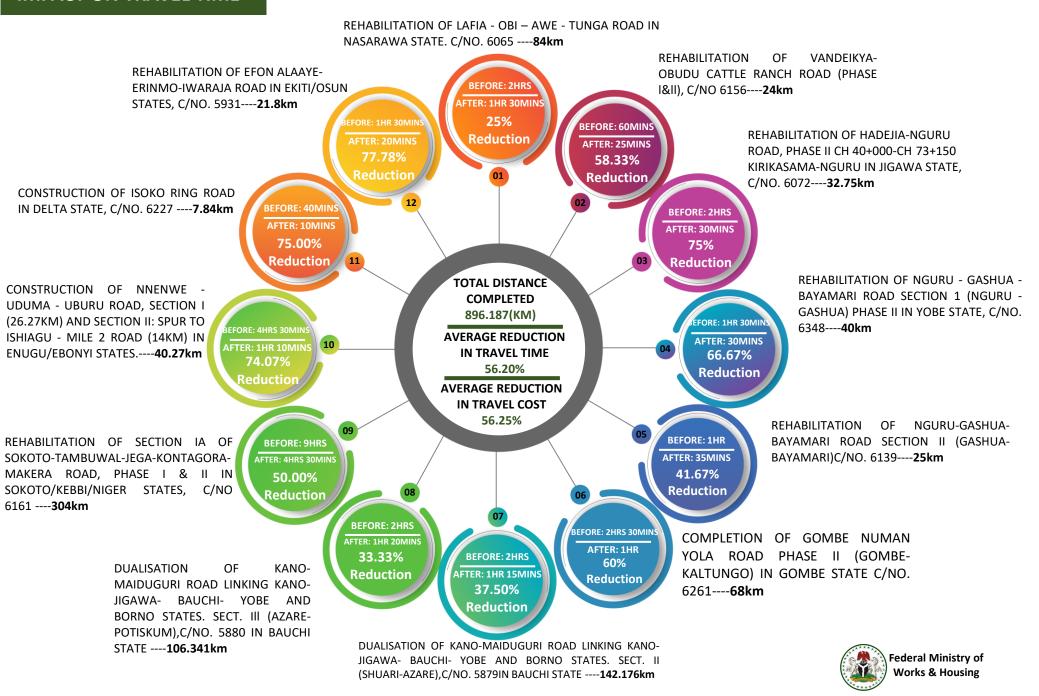




#### **ROAD TRANSPORT INFRASTRUCTURE**



			SOCIO ECONOMIC IMPACT							
S/N	PROJECTS TITLE	LENGTH (KM)		TRAVEL TIME			TRAVEL COST			
			BEFORE	AFTER	% REDUCTION IN TRAVEL TIME	BEFORE	AFTER	% REDUCTION IN TRAVEL COST		
1	REHABILITATION OF LAFIA – OBI – AWE – TUNGA ROAD IN NASARAWA STATE. C/NO. 6065	84	2hrs	1hr 30mins	25.00%	N1,200	<del>N</del> 900	25.00%		
2	REHABILITATION OF VANDEIKYA-OBUDU CATTLE RANCH ROAD (PHASE I&II), C/NO 6156	24	60 mins	25 mins	58.33%	<del>N</del> 700	<del>N</del> 500	28.57%		
3	REHABILITATION OF HADEJIA-NGURU ROAD, PHASE II CH 40+000-CH 73+150 KIRIKASAMA-NGURU IN JIGAWA STATE, C/NO. 6072		2 hr	30 min	75.00%	<del>N</del> 600	N350 Now N700 (due to inflation)	16.67%		
4	REHABILITATION OF NGURU – GASHUA – BAYAMARI ROAD SECTION 1 (NGURU – GASHUA) PHASE II IN YOBE STATE, C/NO. 6348		1 hr 30mins	30mins	66.67%	<del>N</del> 100	N250 (Due to inflation)	150.00%		
5	REHABILITATION OF NGURU-GASHUA-BAYAMARI ROAD SECTION II (GASHUA-BAYAMARI)C/NO. 6139	25	1 hr	35 mins	41.67%	<del>N</del> 100	<del>N</del> 250 (Due to inflation)	150.00%		
6	COMPLETION OF GOMBE NUMAN YOLA ROAD PHASE II (GOMBE-KALTUNGO) IN GOMBE STATE C/NO. 6261	68	2hrs 30mins	1hr	60.00%	<del>N</del> 800	<del>N</del> 600	25.00%		
7	DUALISATION OF KANO-MAIDUGURI ROAD LINKING KANO-JIGAWA-BAUCHI-YOBE AND BORNO STATES. SECT. II (SHUARI-AZARE),C/NO. 5879 IN BAUCHI STATE		2hrs	1hr 15mins	37.50%	<del>N</del> 600	<del>N</del> 500	16.67%		
8	DUALISATION OF KANO-MAIDUGURI ROAD LINKING KANO-JIGAWA-BAUCHI-YOBE AND BORNO STATES. SECT. III (AZARE-POTISKUM),C/NO. 5880 IN BAUCHI STATE	106 241	2hrs	1hr 20mins	33.33%	<del>N</del> 600	<del>N</del> 500	16.67%		
9	REHABILITATION OF SECTION IA OF SOKOTO- TAMBUWAL-JEGA-KONTAGORA-MAKERA ROAD, PHASE I & II IN SOKOTO/KEBBI/NIGER STATES, C/NO 6161	304	9hrs	4hrs 30mins	50.00%	<del>N</del> 3,500	<del>N</del> 2,000	42.86%		
10	CONSTRUCTION OF NNENWE – UDUMA – UBURU ROAD, SECTION I (26.27KM) AND SECTION II: SPUR TO ISHIAGU – MILE 2 ROAD (14KM) IN ENUGU/EBONYI STATES.	40.27	4hrs 30mins	1hr 10mins	74.07%	<del>N</del> 2,100	<del>14</del> 800	61.90%		
11	CONSTRUCTION OF ISOKO RING ROAD IN DELTA STATE, C/NO. 6227	7.85	40mins	10mins	75.00%	<del>N</del> 6,000	<del>N</del> 1,000	83.33%		
12	REHABILITATION OF EFON ALAAYE-ERINMO-IWARAJA ROAD IN EKITI/OSUN STATES, C/NO. 5931	21.8	1hr 30mins	20mins	77.78%	<del>N</del> 1,200	<del>N</del> 500	58.33%		
		TOTAL DISTANCE COMPLETED (KM)			AVERAGE % REDUCTION IN TRAVEL TIME			AVERAGE % REDUCTION IN TRAVEL COST		
		896.187			56.20%			56.25%		




			1PLOYMENT		QUANTITY OF BAS	SIC MATERIALS US	SED
S/NO	PROJECTS TITLE		B CREATION)	BITUMEN	CEMENT	DIESEL	REINFORCEMENT
		DIRECT	INDIRECT	(TONS)	(TONS)	(LITRES)	(TONS)
1	REHABILITATION OF LAFIA – OBI – AWE – TUNGA ROAD IN NASARAWA STATE. C/NO. 6065	364	453	148,146.30	879.88	2,969,524.50	182.36
2	REHABILITATION OF VANDEIKYA-OBUDU CATTLE RANCH ROAD (PHASE  &II), C/NO 6156	85	115	2,866.93	2,280.43	1,365,646.00	609.53
3	REHABILITATION OF HADEJIA-NGURU ROAD, PHASE II CH 40+000-CH 73+150 KIRIKASAMA-NGURU IN JIGAWA STATE, C/NO. 6072	200	150	3,200.00	1,350	4,921,150.00	80.2
4	REHABILITATION OF NGURU – GASHUA – BAYAMARI ROAD SECTION 1 (NGURU – GASHUA) PHASE II IN YOBE STATE, C/NO. 6348	30	115	3,613.81	781.50	5,942,058.00	514
5	REHABILITATION OF NGURU-GASHUA-BAYAMARI ROAD SECTION II (GASHUA-BAYAMARI)C/NO. 6139	150	200	2,444.40	1,049.36	3,948,058.00	60.49
6	COMPLETION OF GOMBE NUMAN YOLA ROAD PHASE II (GOMBE-KALTUNGO) IN GOMBE STATE C/NO. 6261	395	245	7,460.79	1,728.27	1,945,290.00	475
7	DUALISATION OF KANO-MAIDUGURI ROAD LINKING KANO- JIGAWA-BAUCHI-YOBE AND BORNO STATES. SECT. II (SHUARI- AZARE),C/NO. 5879 IN BAUCHI STATE	98	762	23,612.50	30,452.55	34,219,714.00	2,109.80
8	DUALISATION OF KANO-MAIDUGURI ROAD LINKING KANO- JIGAWA-BAUCHI-YOBE AND BORNO STATES. SECT. III (AZARE- POTISKUM),C/NO. 5880 IN BAUCHI STATE	67	178	21,269.00	27,718.00	32,383,981.00	1,983.10
9	REHABILITATION OF SECTION IA OF SOKOTO-TAMBUWAL-JEGA- KONTAGORA-MAKERA ROAD, PHASE I & II IN SOKOTO/KEBBI/NIGER STATES, C/NO 6161	200	320	30,590.00	3,811.00	17,710,000.00	625.00
10	CONSTRUCTION OF NNENWE – UDUMA – UBURU ROAD, SECTION I (26.27KM) AND SECTION II: SPUR TO ISHIAGU – MILE 2 ROAD (14KM) IN ENUGU/EBONYI STATES.	20	40	4,499.16	4,789.57	6,903,614	1,196.08
11	CONSTRUCTION OF ISOKO RING ROAD IN DELTA STATE, C/NO. 6227	265	200	676.53	723.54	1,200,000	114.18
12	REHABILITATION OF EFON ALAAYE-ERINMO-IWARAJA ROAD IN EKITI/OSUN STATES, C/NO. 5931	250	350	272.00	1,136	1,272,105.60	132.00

#### **IMPACT ON JOB CREATION**

# **EMPLOYMENT** (JOB CREATION) (3,128) 2,124 DIRECT **INDIRECT**

#### **MATERIALS USED** 248,651.42 76,700.10 **CEMENT BITUMEN** (TONS) (TONS) **QUANTITY OF BASIC MATERIALS USED 8** 8,081.74 (TONS) 114,781,141.10 (LITRES) REINFORCE DIESEL **MENT FURTHER ANALYSIS** CEMENT **CEMENT DIESEL** REINFORCEMENT **BITUMEN** @30 tons per Truck & @600 bags per Truck @33,000 litres per Truck @30 tons per Truck @30 tons per Truck 8,228.38 Trucks **269.39 Trucks** 2,556.67 Trucks 3,478.22 Trucks 1,534,002 Bags

<b>Total Sum Major Supplies JBN Year 2020</b>								
Material	Quantity	Unit	No. of Truck Trips	Comments				
Bitumen	24,000	Tons	580					
Laterite	775,000	Cbm	50,000					
Sand	3,400,000	Tons	25,200	partly dredged				
Cement	125,000	Tons	3,700					
Reinforcement	30,000	Tons	950					
Diesel	49,000,000	Liters	1,200					
			81,630					
Major Supplier/ Subcontractors	1,421	No		NGN 45bn				



23 Source: JBN

### **EXISTING CHALLENGES**





I. Right of Way Encroachment: 45.75 meters from the centre line



- II. Compensation issues:
  Role of State Government
  - I. Bayelsa, Kano (Example)
  - II. Kaduna, FCT, Niger (Commitment)

III. Axle load Abuse (Blackmail)





**RUTTING DUE TO HEAVY AXLE LOAD** 

# **THANK YOU**

